Living with Insects



Family of Bess Beetles, Mastichilus sp.

- Facts and Figures
- Insect Origins and Evolution
- The Evolutionary Arms Race
- Regulation of Insect Numbers
- Dispersal: a life force in insects
- Natural Ecosystems versus Agricultural Ecosystems
- Environmental Services provided by Insects
- Sustaining and encouraging insect diversity on your property
- A Cautionary Tale

Exoskeleton

Cicada moulting

Numbers of Insect Species

INSECTS	World			Australia		
	Named	Estimate	%	Named	Estimate	%
TOTAL	900,000	5,000,000	18	62,000	205,000	30
Beetles	380,000	1,100,000	3.4	23,000	90,000	26
Butterflies & Moths	174,000	400,000	48	10,600	20,000	53
Flies	160,000	600,000	26	7,500	30,000	25
My Insect Guide Book				500		

Beetles: a success story

One of Australia's larges Agrionome spinicollis 30 mm long

wer beetle

ERA	Events	Insect evolution	
	MYA	A response to changing resources	
Ordovician		First ancestral crustaceans, hexapods, arachnoids and	
	480	plants colonise the land about 480 MYA.	
495 to 435 MYA		Poor fossil record	
Silurian			
435-412 MYA		Continuing evolution	




A modern *Remepedia*. Its ancesters in the early Ordovician gave rise to the hexapods and insects and to the crustacea

Devonian 412-354

416

First fossil hexapods found (*Rhyniella*), wingless spore feeders resembling the modern springtails (Collembola). Bristle tails (Archeognatha) appeared later in this era and true insects have arrived.

Coexisted with mites, centipedes, scorpions and spiders.



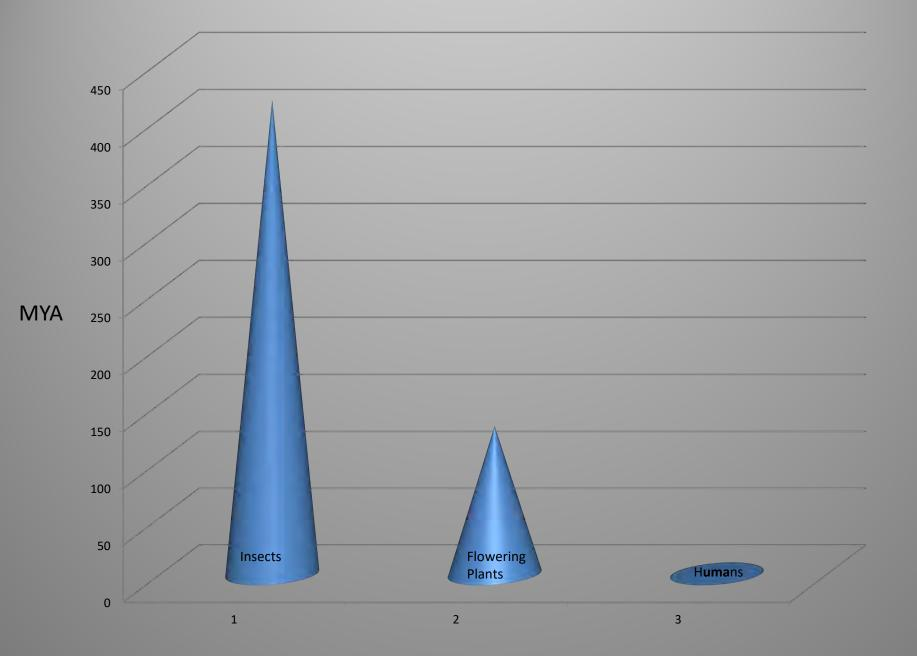
Reconstruction of Rhyniella



Modern springtail (Hypogastrura sp.



Modern bristle tail (Qantelsella sp.)



Carboniferous 354-286 MYA

Radiation of 'exopterygotes' (Palaeoptera & Neoptera) including large dragonflies, cockroaches and bugs etc and other groups now extinct. Insects ruled the air! Predators, sap-feeders and detritus feeders. Many have aquatic larvae. Their large size is attributed to the higher levels of oxygen in the atmosphere.

Forests of spore-bearing trees (Lycopods etc)



Modern dragonfly, Royal Tigertail: wing span 8 cm Fossil dragonflies: wing span 60 cm



Modern wood cockroach Panesthia australis



Cast skin of Dragonfly nymph

Permian	
286-252 MYA	
Permian Triassic	252
boundary	

Appearance of first endopterygotes, including beetles (Coleoptera) and sawflies (Hymenoptera) although ancestral cockroaches were still dominant. Mass extinctions (asteroid impact)



Wood boring longicorn larvae



Modern sawfly Perga affinis



To this:

Soil dwelling Christmas beetle larva



METAMORPHOSIS

< From this

Triassic	
252-201	
ΜΥΑ	
Jurassic	
201-145	
MYA	

All insect Orders seen today appear. Age of cycads

Moths (Lepidoptera) and wasps (Hymenoptera) appear with more beetle radiations. Range of fossil insects from Talbragar fish beds. Birds & mammals appear and predate on insects. Forests of conifers & cycads. Their wood and the nectar and spores in cones are food for herbivorous insects



Cretaceous 145-66 MYA		Flowering plants (angiosperms) appear 130 MYA. Insect herbivores, pollen and nectar feeders rapidly diversify on angiosperms. Blood, carcass and dung feeders diversify. Gondwana breakup starts
Cretaceous/Tertiary (Palaeogene) Boundary	66	Mass extinction event (meteorite?). ¾ of all species became extinct



Leaf beetles (Chrysomelidae) diversify on different Angiosperms. This is the modern Hop-bush leaf beetle, *Callidemum hypochalceum*



Modern native dung beetle, Onthophagus australis, in wombat dung

Burmese amber mid Cretaceous

Cycad pollination by weevils



A modern rainforest cycad, Lepidozamia hopei (Daintree)



Modern cycads are pollinated by weevils that also breed In the female cones. Ancient cycads may have had the same dependence.

Radiation of siphonate insects



Buccinatormyia magnifica Zhangsolvidae fly in amber 125 MYA

Modern soldier fly Stratiomyidae



Impression of Zhangsolvidae fly feeding on nectar at female cone of a Bennettitales 125 MYA ago in mid Cretaceous





Reconstruction of *Darwinus marcosi* (Oedemeridae) A false blister beetle.

Pollen Monosulcites pollen: Cycadales 125 MYA

Modern false blister beetle *Pseudolycus hilaris* feeding on flowers of *Acacia parramattensis* ACT



Flower visitors



Sawfly, *Neoeurys* sp visiting buttercup, *Ranunculus graniticola*



Flies on native white lily, Diplarenna morea



Pollen feeding katydid, Zaprochilus australis



Unidentified Potter wasp, Eumeninae

Blood feeders



Biting flies on a lion in Namibia



Wallaby ked, Ortholfersia macleayi



Horse fly, Scaptia maculiventris, probing my shirt



Mosquito, Culex sp.

'No-see-um' biting midge, Culicoides sp



Snipe fly, Spaniopsis sp

nozoic MYA-present	Many modern insect genera detected in amber deposits in Baltic region & Burma.
Palaeocene	Butterflies and bees appear
65-55 MYA	Australia separates from Antarctica
Eocene	Fossil leaf deposits from mesic forests show insect feeding
55-33 MYA	(Dalton)
Oligocene	Grassland expansion, grasshoppers diversify
33-23 MYA	Spread of eucalypts and diversification of their foliage feeding
	insects





Gumleaf grasshopper, Goniaea australasiae



Eucalypt leaf beetle, Apocera sp.



Cattle poisoning sawfly, Lophyritoma interrupta



Eucalypt leaf beetle, Paropsisterna m-fuscum



Gumleaf skeletoniser, Uraba lugens

The Evolutionary Arms Race

A major feature of insect/plant relations and insect/predator/parasite interactions is the coevolution of adaptations and counter adaptations to stay alive and reproduce.

1) Plant defence. Most plants produce different kinds of secondary chemical compounds to deter insect feeding. Insect herbivores develop digestive systems to break down these chemicals or divert them to other uses. This results in host specialisation and an inability to feed on other plant species



White lace lerp, *Cardiaspina albitextura*, restricted to leaves of Blakely's Red Gum

Gumtree scale, *Eriococcus confusus*, Found on stems of many eucalypts species



Acacia leaf beetle, Calomela bartoni, on Silver Wattle



Mistletoe day moth, Comocrus behri, in defensive posture



Eucalypt leaf beetle, Paropsisterna obliterata, feeding on Snow Gum



Shield Bug, Commius elegans, feeding on Cherry Ballart fruit

2) Insect defence against predators and parasites

a) camouflage



Two looper caterpillars (Geometridae) on a eucalypt. Daytime stance against bird predation. NB Counter shading



Grasshopper, *Psednura pedestris*, on a Jointed Rush, its food plant

b) Physical defences - bristles and hairs, stings, bites



Long-tailed Bombyx, Trichiocercus sparshalli



Bulldog ant, Myrmecia gulosa



Raspy cricket, Hadrogryllus sp.



Bee killer (Asassin Bug), Pristhesancus plagipennis



Blue ant (female flower wasp), Diamma bicolor, quite a sting

c) Chemical defences - anti-feedents and irritants



Stink bug nymph, Amorbus sp. (E-2-hexenal)



'Spitfires' sawfly larvae, Perga affinis, regurgitating eucalypt oils



Jewel Beetle, Cyrioides imperialis (buprestin)



Everted **osmeterium** of an orchard butterfly caterpillar, emitting a pungent chemical derived from citrus host plant

The most distasteful of all!



Net-winged beetle, Porrostoma rhipidium, contains a distasteful pyrazine

Soldier beetle, *Chauliognathus lugubris*, secretes 8*Z*dihydromatricaria acid from abdominal vesicles, possibly derived from the flowers it feeds on. A soldier beetle from Burmese amber was shown with extruded vesicles 100 MYA (mid-Cretaceous)!

d) Mimicry: Models and Mimics





European wasp, Vespa germanica, a queen ArchitpalModel with sting

WARNING COLORATION

Hairy flower wasp, Campsomeris gilesi (Scoliidae) Male no sting





Mimic: flower wasp *Catochelus* sp. sp. (mating) Male no sting



Hover fly *Melangyna* sp feeding on pollen of Blackthorn, *Bursaria spinosa* No sting

More mimicry: by flies



Model: Potter wasp, *Euodynerus* sp Female has sting



Mimic: Hover fly, Sphiximorpha breviscapa



Robber fly, *Daptolestes limbipennis*

More mimicry: in beetles



Model: Net winged beetle, Porrostoma rhipidium



Mimic: jewel beetle, *Castiarina erythroptera*. Muellerian mimicry (toxic)



Mimic: bellid weevil, *Rhinotia haemoptera* Batesian mimicry (non-toxic)

More mimics of net-winged beetles



Unknown species of false click beetle Eucnemidae Snipe fly, *Pelecorhynchus fulvus*

Ant mimics



Example of ant model: dolly ant, Dolichoderus sp



Batesian Mimic: a seed bug, *Daerlac cephalotes*



Muellerian Mimic: velvet ant, Eupatomorpha sp

More ant mimicry: juvenile katydids





1st stage nymph of garden katydid Caedicia simplex

Adult

Regulation of Insect Numbers

• Most insect species have a huge capacity for increase each generation



An attractive Leaf Moth, Gastrophora henricaria

If all its caterpillar offspring survived from ?1000+eggs, its eucalypt host plant could be entirely defoliated

So what is regulating numbers?

- Finding a specific food supply
- Quality of food
- Weather & Climate
- Predators and Parasites



Ichneumonid Wasp, Stenorella victoriae, Parasitising nest of resin bee



Crab spider catching leaf beetle larva

The more complex these interactions the more buffering and stability of populations.

The importance of density dependant factors

Dispersal: a life force in insects

After emerging from the final immature stage (the pupa or last instar nymph) most insects undergo a dispersal flight (or walk in the case of wingless species)

The implications of this is that dispersing insects readily find new habitats and host plants, including one's garden.



Darkling beetle, Lepispilus sp



Grasshopper, Urnisa guttulosa

Migration



Bogong Moth, Agrotis infusa



Bush fly, Musca vetutissima



Spur-throated locust, Austracris guttulosa



Caper white, Belenois java

Natural ecosystems versus agricultural ecosystems

Natural ecosystems: typified by high species diversity and complex interactions Between and within plant and animal species across complex food webs = stability



Grassy Box Woodland Burra Reserve

Impact of agriculture on grassy box woodland

Murrumbateman

Agricultural landscapes. Low native species diversity, often with a preponderance of exotic species, prone to outbreaks of insect species, both native and exotic



Plague of wingless grasshopper, *Phaulacridium vittatum*, in pastures in the Braidwood area 1982-83

Plague of Christmas beetle, *Anoplognathus* spp Yass area 2013



Plague of eucalypt weevil, *Gonipterus* sp., on manna gum, *Eucalyptus viminalis*, Monaro 2012





Yellow swarming fly, *Chloromerus striatifrons* March 2015





Environmental Services provided by Insects

1 Breakdown of fallen leaves



Case-bearing leaf beetle larvae, *Cadmus aurantiacus*, Feeding on fallen eucalyptus leaf



Unidentified ghost moth larva (Hepialidae)



Concealer moth larva feeding on fallen eucalypt leaves



Example of an adult concealer moth *Crepidosceles*? sp. (Oecophoridae)

2) Wood



Stage 1: cambial tunnelling by the larvae of the eucalypt borer, *Phoracantha semipunctata* and allied species

Stage 2: cambium & dead wood chewers



Under bark cockroach, Laxta friedmanni



Darkling beetle, Promethis sp



Darkling beetle, Lepispilus sp.



Bess beetles, Mastichilus sp.

3) Decomposers of rotting plant material and its conversion to humus



Unidentified native earwig feeding in compost



Larva of compost fly Exaireta spinigera



Adult fly



Cockchafer larva in cell in humus (Scarabaeidae)

Some colourful beetles whose larvae feed in compost and humus



Spotted chafer, Polystigma punctata



Fiddle beetle, Eupoecila australasiae



Cowboy Beetle, Chondropyga dorsalis



Golden Stag beetle, Lamprima aurata, Female

4) Disposal of Dung a) Dung shredders



Rove beetles, Anotylus sp. shredding a ball of wombat dung



Flies, Lamprogaster excelsa and Euprosopia sp. shredding wombat dung

b) Dung buriers



Native dung beetle, Onthophagus australis, under kangaroo dung



Native dung beetle, Onthophagus granulatus, in cattle dung.



Introduced dung beetle , Onitis alexis In cattle dung



Accidentally introduced dung beetle, Aphodius fimetarius, dispersing

5) Cadaver Breakdown



Greenbottle Chrysomya sp

1st stage is liquifaction by fly larvae



Flesh Fly Sarcophaga sp



Blowfly Calliphora stygia

2nd stage following desiccation



Carcass beetle, Ptomaphila lacrymosa

Larvae



Bacon beetle larva , Dermestes sp.

Nectar & Pollen - a source of energy for predators & parasites - Beetles



Ladybird larvae feed on aphids



Larvae of soldier beetles are generalist soil predators



Clerid larvae feed on the larvae of cambium-boring beetles



Flower beetle larvae feed on grasshopper egg-pods

Wasps



Sand wasps stock their nest with caterpillars



Spider wasps stock their nests with wolf spiders and huntsman



Mud wasps stock their nests with caterpillars



Potter wasps also stock their nests with caterpillars



Flower wasps parasitise scarab larvae



Gasterupid wasps parasitise bee larvae in nests



Orchid dupe wasp parasitises noctuid moth larvae



Ichneumonid wasp parasitises wood boring moth larvae



Flies

< Blowfly - larvae feed on cadavers

> Bristle fly > Larvae parasitise scarab larvae



Bee fly - larvae parasitise grasshopper eggs





Horse fly – larvae are generalist predators in soil

Flower visitors & Pollination

Brown blowfly, Calliphora augur, feeding on pollen of pink flannel flower

MYTH: Bees are the commonest visitors to the flowers of native plants of Australia

Flies & beetles are the most frequent visitors, especially in the cooler and more arid areas



Dance fly, *Hilara* sp., feeding on pollen of Snow Daisy *Celmesia* sp. Alpine areas



Chequered beetle, *Eleale* sp., feeding on pollen of Blackthorn, *Bursaria spinosa*

MYTH: Insects primary purpose in visiting flowers is to ensure cross pollination

- Insects are not altruistic, they visit flowers for their resources. Most feed on nectar and pollen as an energy and growth resource
- Others additionally harvest pollen and nectar to nourish their offspring (bees).
- Flowers have evolved specific features to attract insects in general or specific species.
- Some insects have evolved mouthparts adapted to sweep up and collect pollen, and to imbibe and sometimes store nectar.



Bee fly, *Stauristichus* sp., imbibing nectar of Burgan through a sucking proboscis



Jewel beetle, Castiarina lapping up nectar from a tea-tree flower cup



Day-flying moth, *Hecatesia fenestrata*, Imbibing nectar from a rice flower, *Pimelea* sp



Horse fly, *Dasybasis*, sweeping up pollen from a billy buttons, *Craspedia* sp.

MYTH: wattles, Acacia spp., are pollinated by bees

NO, they are mostly pollinated by small beetles in a range of species and the common hover fly that are active in early spring before bees emerge.

They also pollinate the summer- flowering Acacias.

Acacia flowers are rich in pollen but lack nectar although they may be scented



Flower weevil, Ancyttalia sp



Chrysomelid, Diandichus ?analis



Chrysomelid, Peltochema sp



Hide beetle Eurhopalus sp

Early spore-feeding mandibulate insects were pre-adapted to feed on pollen once the flowering plants appeared in the late Cretaceous era but some may have used the flowers as food.

Others with siphonate mouthparts that were feeding on exudates from gymnosperm cones were pre-adapted to feed on nectar-producing flowers that appeared at the start of the Paleogene



Flower beetle, *Dicranolaius villosus*, feeding on copper wire daisy petals of *Podolepis jaceoides*

Many species aggregate on flowers for mating as well as feeding and their stays may be brief



Tumbling flower beetles, Mordella sp. on Blackthorn, Bursaria spinosa

Meadows of Flat weed, Hypochaeris radicata



Day flying moth, Asterovora sp imbibing nectar

Reed bee, *Exoneura* sp. harvesting pollen



Sustaining and encouraging insect diversity on your property

- 1 Where are the insects breeding ?
- 2 Retain and restore native vegetation. Encourage natural regeneration
- 3 Retain or plant a range of forbs, grasses, shrubs and trees from different plant families as food for plantfeeding larvae and adults. They will find them!
- 4 Try and have flowers present all year round through choice of species. Most species flower in spring. Incorporate summer and winter flowering species to provide continuity of pollen and nectar sources
- 5 Don't be too hooked on local native plants. But don't pick potentially invasive species e.g. some wattles and heaths
- 6 Don't abandon your exotic plants. There are several that attract native insects ie orchard butterfly on citrus, pollinators visiting flowers of herbs
- 6 Retain or place rocks and old eucalypt and wattle logs around and allow the latter to decay. Retain standing dead trees with bark on. Beware of termites.
- 7 Retain or establish patches of deep natural litter in suitable locations, i.e. around logs

Native insects and exotic flowers



Hairy flower wasps, Scolia spp., feeding on nectar from chinese chives



Bess beetles under stump



MYTH: bee houses will attract large numbers of native bees for nesting year after year

- 1. Many native bees are ground nesters except for resin, leaf cutter, masked, blue banded and carpenter bees
- 2. Holes are often occupied by native wasps but this is not a bad outcome
- 3. Parasitic wasps and cuckoo bees are also attracted to the nesting holes of host bees and wasps and the majority of nesters could be parasitised: that's the balance of nature
- 4. Artificial nesting holes are not reused unless cleaned out of nesting material each year
- 5. Large bee houses simply have too many holes for the number of local hole- requiring insects
- 6. Small numbers of holes dispersed in posts, dead stumps, billets, packets of bamboo, clay-filled concrete blocks etc. are a better option (No treated timber)





oles occupied by mason wasp, Pison spp.



Masked bee, Hylaeus sp





Digger wasp, Isodontia sp.



Cuckoo wasp, Chrysis sp. & mason wasp, Pison sp

A Cautionary Tale







Keys Matchstick, *Keyacris scurra*

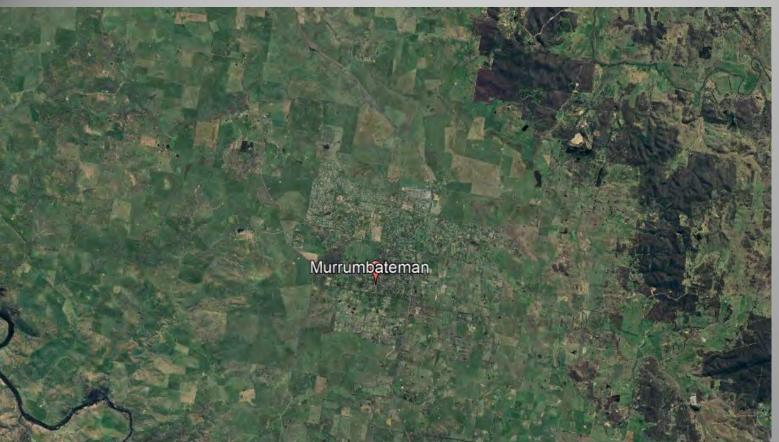
Heath morabine, Heide amalculi, Scotts NR Bungendore

Kearney & Hoffman Survey of Southeast NSW 2019

	Sites visited	Cemeteries		Other Sites	
	93 (102)	25		68	
With Keyacris	26	3		23	
%	28	12		34	
		Existing	New	Existing	New
		23	2	39	29
With Keyacris		3	0	11	14
%		13	0	28	48

• Summary of Conservation Assessment

- *Keyacris scurra* Key's Matchstick Grasshopper was found to be eligible for listing as Endangered
- The main reasons for this species being eligible are
- i) inferred restricted geographical range (AOO = 124 km2)
- ii) severe fragmentation
- iii) historical and inferred ongoing decline in abundance, habitat availability and quality
- iv) ongoing threats (and poorly understood management requirements)
- This species is now locally extinct at many previously known locations.



Almost 100% loss of local open grassy box woodland Keyacris habitat

Remnant GBW











Newly discovered populations





Isolated grassland clearing



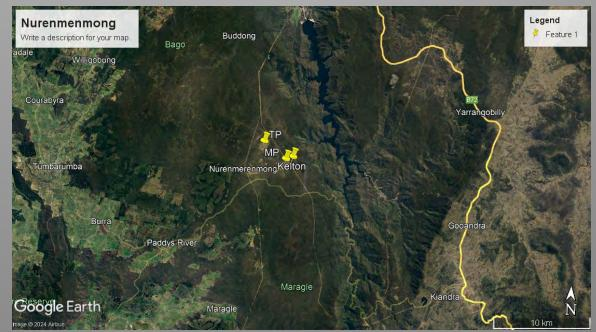


Micalong State Forest

High Altitude



Tomneys Plain 1100m





Themeda grassy woodlands surrounding Smiths TSR

Smiths TSR (Bungonia) Pig Damage







?Atypical Habitat

Upper Turallo Creek



Chrysocephalum semipapposum



Tiny populations can survive

Tuggeranong Hill NR 250 m₂

Mulligans Flat NR 20X population increase between spring 2023 and autumn 2024



GONE?



Laxabilla smaragdina

Not seen in the native grasslands of Southern Tablelands for more than 30 years